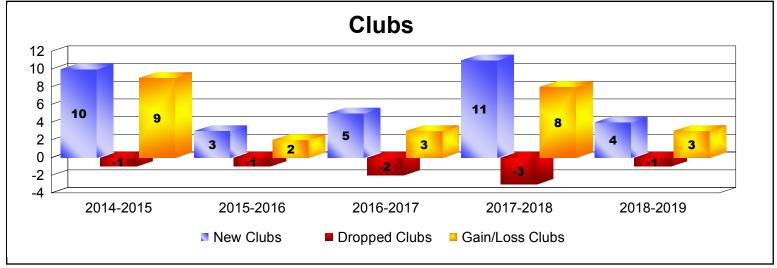
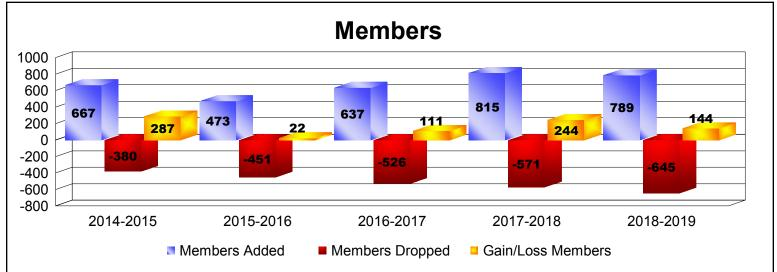
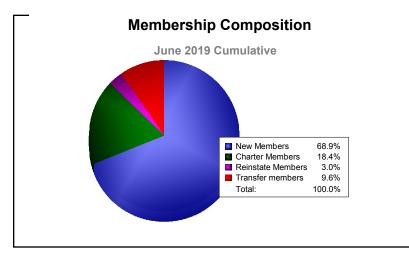
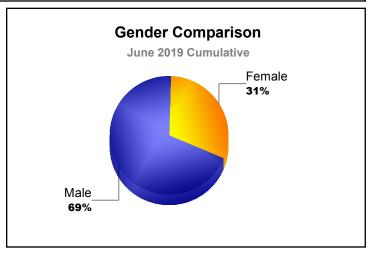
District 308 B1 As of June 2019 Cumulative

Year	New Clubs	Dropped Clubs	Gain/ Loss Clubs	New Members	Charter Members	Reinstate Members	Transfer Members	Total Member Added	Total Members Dropped	Gain/ Loss Members
2014-2015	10	-1	9	370	273	15	9	667	-380	287
2015-2016	3	-1	2	378	73	14	8	473	-451	22
2016-2017	5	-2	3	459	128	44	6	637	-526	111
2017-2018	11	-3	8	513	282	13	7	815	-571	244
2018-2019	4	-1	3	544	145	24	76	789	-645	144
Average	7	-2	5	453	180	22	21	676	-515	162









MBR0065 Page 1 of 1 10/3/2019 3:08:45PM